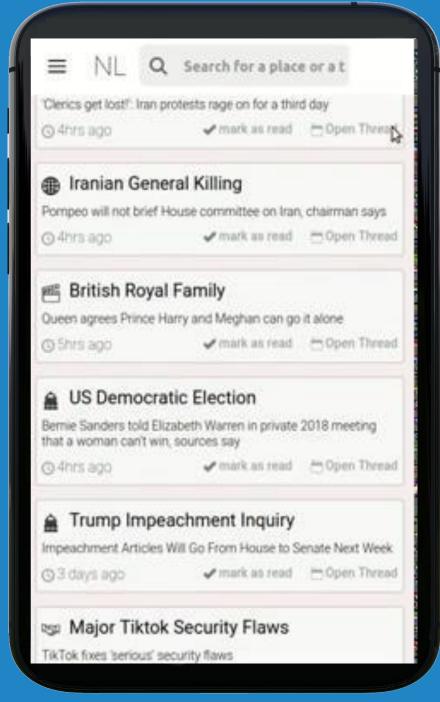


Philippe Laban - philippe Laban - <a href="mail



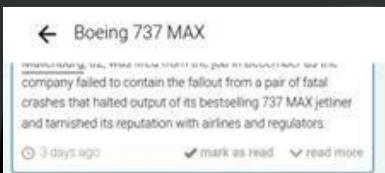
Talk organization

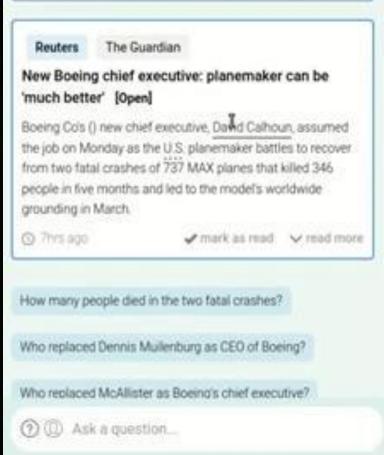
Part 1	Part 2	Part 3	
Demo	Conversation State Tracking Method	User Study And Results	



News is organized into <u>stories</u>, each forming a <u>chatroom</u>.

Example stories: Iran Plane Crash, Boeing 737 MAX...





A chatroom starts with a timeline of <u>events</u>.

Each event is composed of multiple sources.



Boeing 737 MAX

Who replaced Dennis Mullenburg as CEO of Boeing?

 ➤ Who replaced Dennis Mullenburg as CEO of BoeingE□ ←



David Calhoun,

The documents are yet another black eye for Boeing, which touted the Max as a capable successor to the last generation of its bestselling 737 planes. The crisis cost former CEO Dennis Mullenburg his job in December, and will likely continue to be a headache for his successor David Calhoun, who starts Monday.

ori enn.com; 3 days ago

Who replaced McAllister as Boeing's chief executive?

How long would it take to get the plane flying?

How much trouble did Boeing CEO Dennis Mullenburg have?

Ask a question...

Questions are recommended to the reader.

Questions are updated as information is revealed.



Boeing 737 MAX

How long would it take to get the plane flying?





2020.

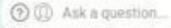
Until weeks ago, Boeing had been saying that it believed regulators would issue an order allowing the plane to return to service this year. But last week, Stephen Dickson, the administrator of the Federal Aviation Administration, said that the Max would not fly until 2020.

on nytimes.com; Dec. 23 2019.

Who replaced McAllister as Boeing's chief executive?

How much trouble did Boeing CEO Dennis Mullenburg have?

How much has the 737 Max grounding cost Boeing?



Information is gathered from news and Wikipedia sources.



The reader can ask their own questions.

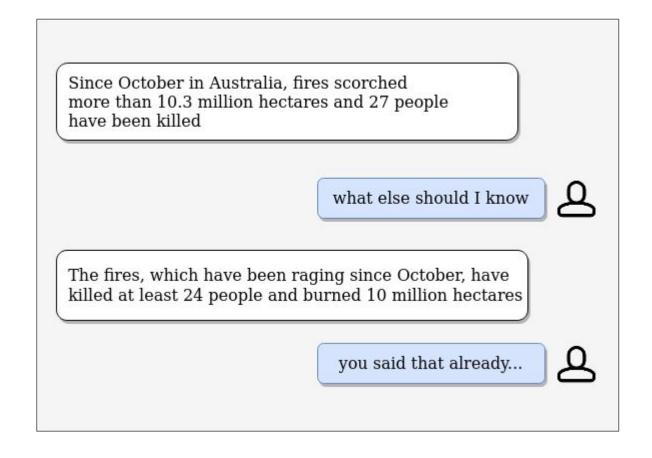
An extractive Q&A system finds a likely answer.



Method

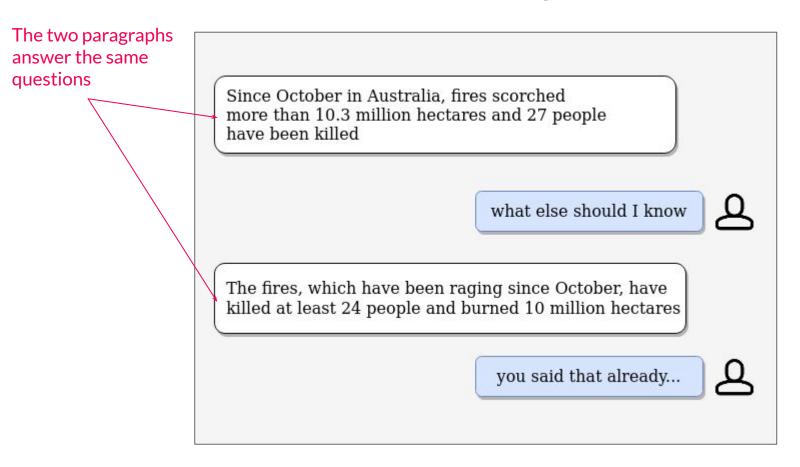
Leveraging question answering to keep track of conversation state

You said that already...



For a given story, there is a wealth of redundant text content. Throughout the conversation, new information must be provided.

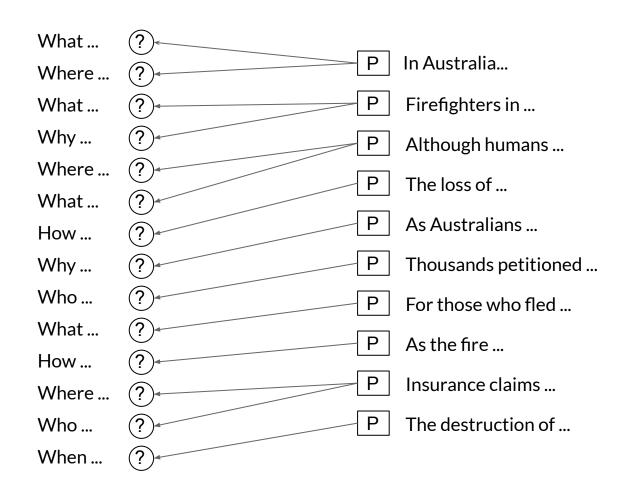
You said that already...



For a given story, there is a wealth of redundant text content. Throughout the conversation, new information must be provided.

- P In Australia...
- P Firefighters in ...
- P Although humans ...
- P The loss of ...
- P | As Australians ...
- P Thousands petitioned ...
- P For those who fled ...
- P As the fire ...
- P Insurance claims ...
- P The destruction of ...

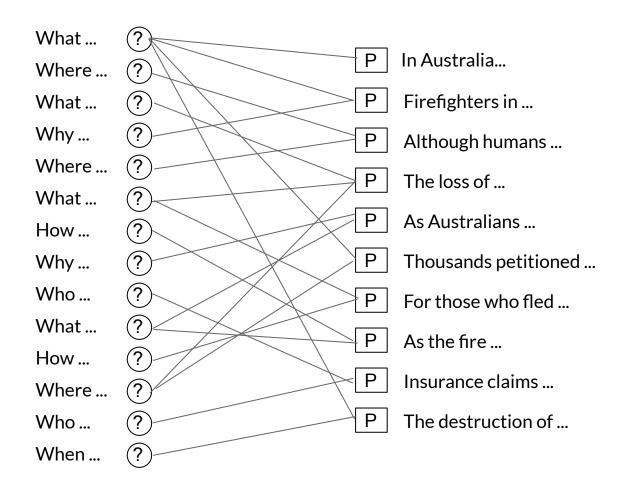
Start with all the paragraphs in a story ...



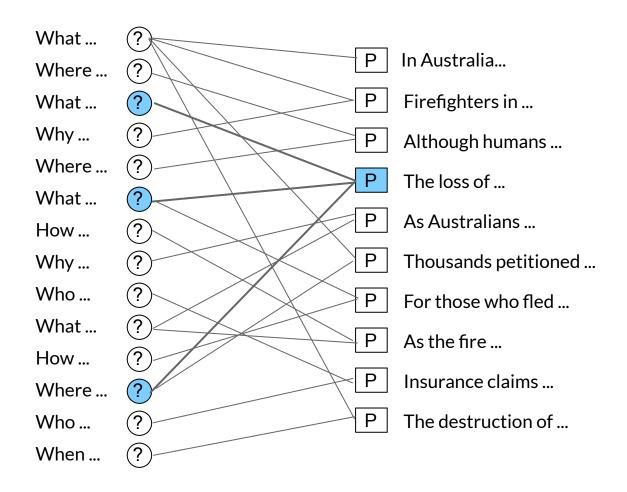
Use a standard Question Generator to generate many questions



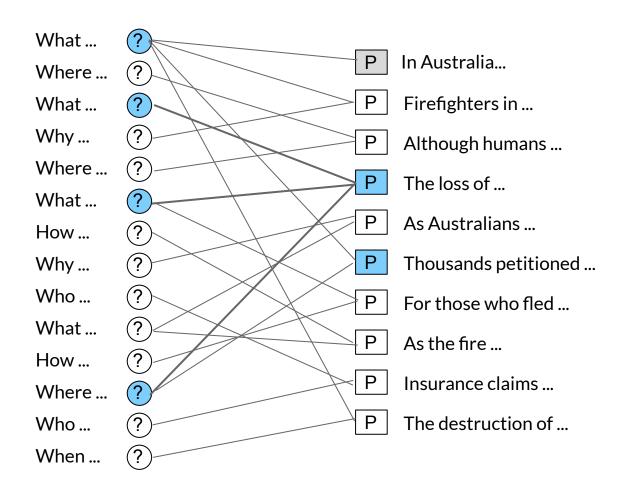
Now we have many paragraphs, and many questions.



Use a Q&A system to see what paragraphs answer what questions Two paragraphs are redundant if they cover the same questions.



As content is given to the user, keep track of the answerable questions.



Some content becomes redundant: all questions it answers are already covered. We can also recommend unanswered questions.



User Study

Can recommending questions help users have longer conversations?

Study Setting

Three groups of study:

- NOQR: No Question Recommendation but the users can ask their own questions
- **RANDQR:** Questions recommended are randomly sampled from the set of available questions
- **TOPQR**: Questions Recommended are chosen in a greedy order, selecting questions that answers most unanswered paragraphs first.

Study Settings

Research Questions:

- Q1: Does recommending <u>any</u> questions help users have longer conversations?
- Q2: Does the <u>order</u> of questions recommendation help users have longer conversations?
- Q3: When users see recommended questions, do they still ask their own question?

Study Results - Statistics

Q1: confirmed. TOPQR users have the longest conversations.

Q3: confirmed. TOPQR and RANDQR still ask their own questions.

Measured Value	TOPQR	RANDQR	NOQR
# participants	18	16	22
# chatrooms opened	3.2	2.9	3.1
# turns / chatroom	24.9*	15.3*	8.1
# rec. questions asked	11.9*	8.2 *	-
# own questions asked	1.5	1.1	2.2
Latency (seconds)	1.84*	1.88*	4.51

^{*} is statistically significant with p < 0.05 (comparison with NOQR)

Study Results - User Satisfaction

Users preferred the TOPQR interface on **4 out of 10 metrics asked** in QUIS survey. No statistical difference on the other 6.

User Survey (7-pt Likert)	TOPQR	RANDQR	NOQR
1 dull stimulating 7	5.28 *	5.06	4.20
1 frustrating satisfying 7	5.00 *	4.43	4.00
rec. questions are clear	5.78 *	4.87	4.28
answers are informative	5.07 *	4.44	3.64

^{*} is statistically significant with p < 0.05 (comparison with NOQR)

Thanks!

Any questions?

Come to the Live Q&A.

phillab@berkeley.edu

https://newslens.berkeley.edu

NewsLens is also on



&



We thank our sponsors:

Bloomberg



